

QUICKSTART GUIDE

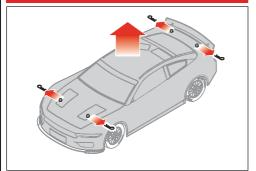


Scan the QR code to view the QuickStart video.





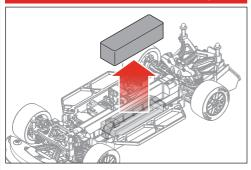
1. Remove the Body



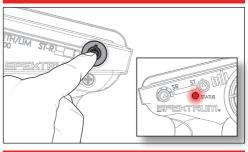
5. Install the Transmitter Batteries



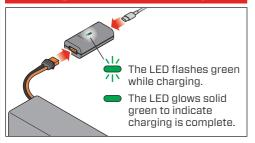
2. Remove the Vehicle Battery



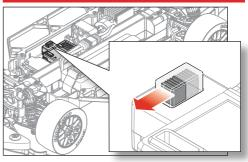
6. Power On the Transmitter



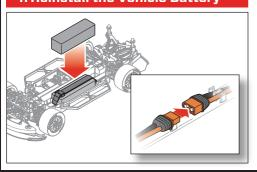
3. Charge the Vehicle Battery



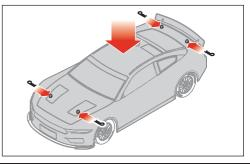
7. Power On the Vehicle




4. Reinstall the Vehicle Battery

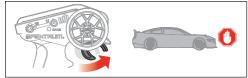


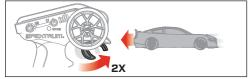
8. Reinstall the Body



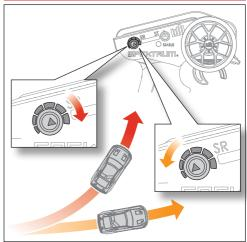
9. Throttle/Brake



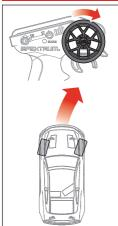


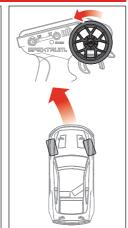


12. Steering Rate

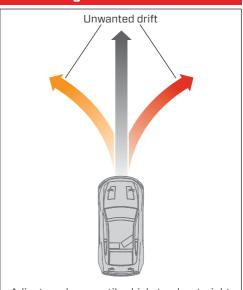


10. Steering

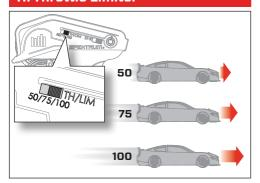




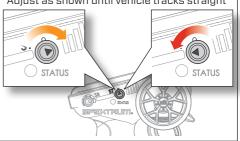
13. Steering Trim



11. Throttle Limiter

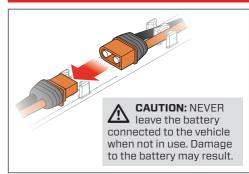


Adjust as shown until vehicle tracks straight

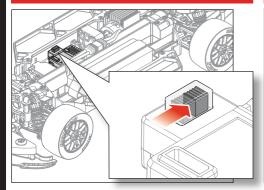


14. Remove the Body

16. Disconnect the Vehicle Battery



15. Power Off the Vehicle



17. Power Off the Transmitter

